Carotid Body Stimulator Surgical Considerations

UNIVERSITY OF MIAMI





Tony Shao MD, RPVI
Assistant Professor of Surgery
Division of Vascular Surgery
Department of Surgery
Miller School of Medicine
University of Miami

UNIVERSITY OF MIAMI



Disclosures:

None

Pre-op Evaluation

- 1. Confirm indication
- 2. History and physical exam
- 3. Carotid duplex and other pertinent imaging



History

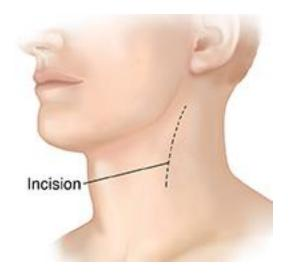
- Prior neck surgery
 - Previous carotid endarterectomy / carotid stenting
 - Neck dissection
- History of neck radiation
- Previous surgery involving the upper chest

- Degenerative cervical spine disease
- Previous CVA / TIA
- Previous or current devices
 - AICD
 - CRT
 - PPM



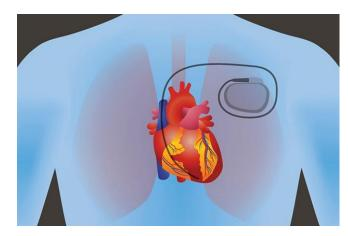


Physical exam







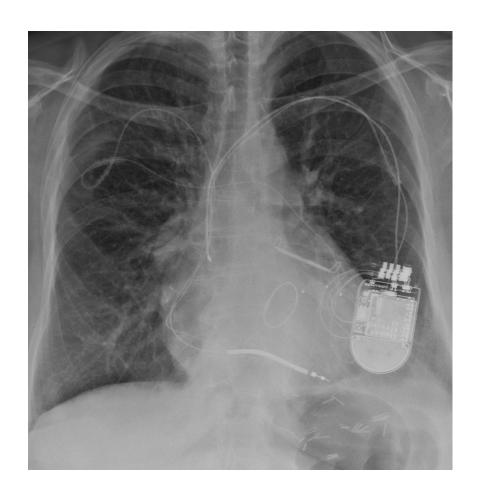


UNIVERSITY OF MIAMI



Imaging

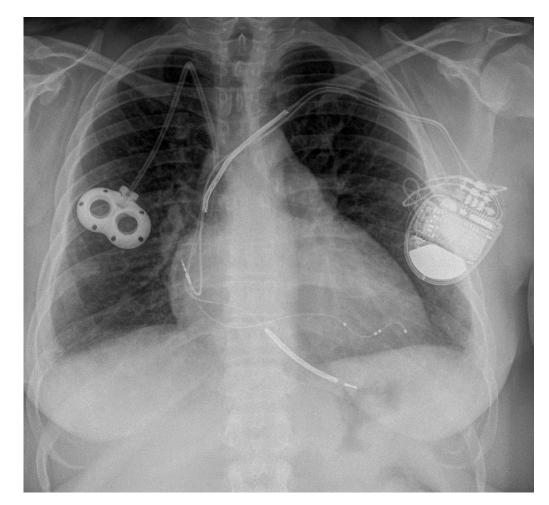


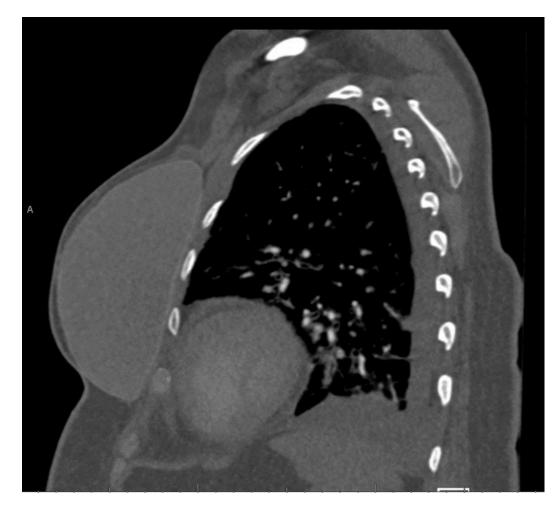






Imaging





UNIVERSITY OF MIAMI



Intra-operative

- Touch base with anesthesia colleagues
 - Avoid certain anesthetic agents
- General Anesthesia
- Arterial line
- Large bore PIVs

 Identify the carotid bifurcation to plan the skin incision using

ultrasound

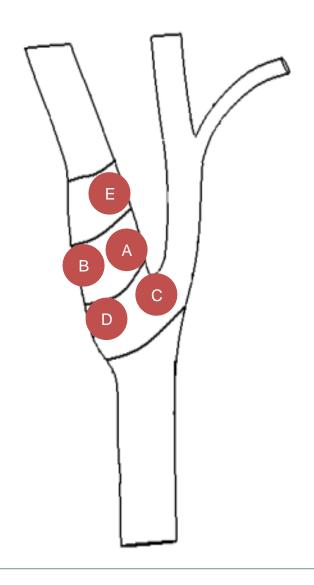






Intra-operative





UNIVERSITY OF MIAMI



Post-op

 Patient typically can be discharged home same day

- Post-op visit within 2 weeks
 - Check the incisions
 - Infections
 - Skin dehiscence
- Periodic follow up for titration of therapy





Thank you



